NICE

Investors Presentation

February 2022



Forward Looking Statements Disclaimer


This presentation contains forward-looking statements as that term is defined in the Private Securities Litigation Reform Act of 1995. In some cases, forward-looking statements may be identified by words such as "believe," "expect," "seek," "may," "will," "intend," "should," "project," "anticipate," "plan," and similar expressions. Forward-looking statements are based on the current beliefs, expectations and assumptions of the Company's management regarding the future of the Company's business, future plans and strategies, projections, anticipated events and trends, the economy and other future conditions. Examples of forward-looking statements include guidance regarding the Company's revenue and earnings and the growth of our cloud business.

Forward looking statements are inherently subject to significant economic, competitive and other uncertainties and contingencies, many of which are beyond the control of management. The Company cautions that these statements are not guarantees of future performance, and investors should not place undue reliance on them. There are or will be important known and unknown factors and uncertainties that could cause actual results to differ materially from those expressed or implied in the forward-looking statements. These factors, include, but are not limited to, risks associated with changes in economic and business conditions, competition, successful execution of the Company's growth strategy, success and growth of the Company's cloud Software-as-a-Service business, difficulties in making additional acquisitions or effectively integrating acquired operations, products, technologies and personnel, the Company's dependency on fourth-party cloud computing platform providers, hosting facilities and service partners, rapidly changing technology, cyber security attacks or other security breaches against the Company, privacy concerns and legislation impacting the Company's business, changes in currency exchange rates and interest rates, the effects of additional tax liabilities resulting from our global operations, uncertainty related to COVID-19 and various other factors and uncertainties discussed in our filings with the U.S. Securities and Exchange Commission (the "SEC").

You are encouraged to carefully review the section entitled "Risk Factors" in our latest Annual Report on Form 20-F and our other filings with the SEC for additional information regarding these and other factors and uncertainties that could affect our future performance. The forward-looking statements contained in this presentation speak only as of the date hereof, and the Company undertakes no obligation to update or revise them, whether as a result of new information, future developments or otherwise, except as required by law.

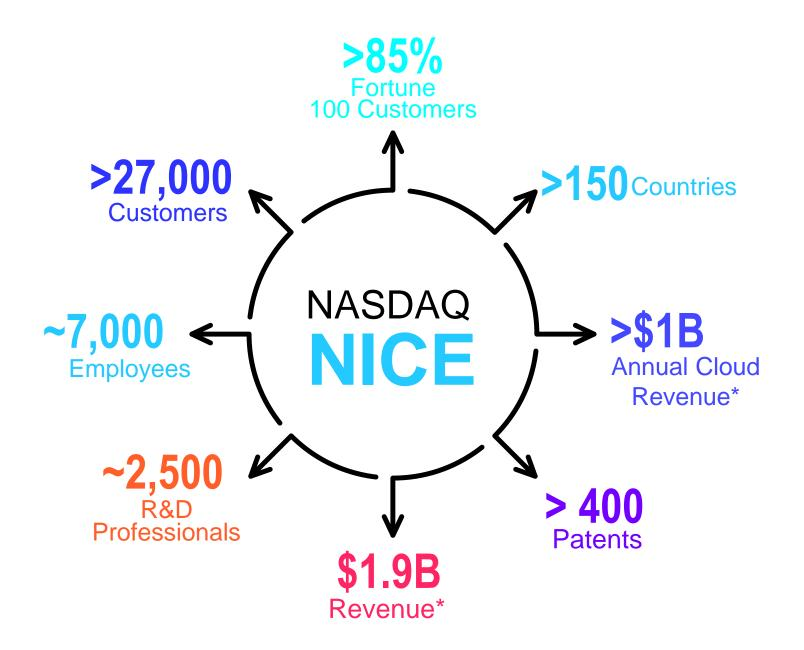



Explanation of Non-GAAP measures



Non-GAAP financial measures are included in this press release. Non-GAAP financial measures consist of GAAP financial measures adjusted to exclude share-based compensation, amortization of acquired intangible assets, acquisition related expenses, amortization of discount on debt and loss from extinguishment of debt and the tax effect of the Non-GAAP adjustments. The Company early adopted ASU 2021-08, Business Combinations, effective January 1, 2021. The amendments in ASU 2021-08 require acquiring entities to apply Topic 606 to recognize and measure contract assets and contract liabilities in a business combination. The Company applied the new guidance retrospectively to all business combinations for which the acquisition date occurred on or after January 1, 2021, therefore comparative financials were not adjusted. Through December 31, 2020 business combination accounting rules required the recognition of a legal performance obligation related to a revenue arrangement of an acquired entity as a liability. The amount assigned to such liability was based on its fair value at the date of acquisition. Comparative financials Non-GAAP adjustment for a revenue arrangement is intended to reflect the full amount of such revenue. The Company believes that these Non-GAAP financial measures, used in conjunction with the corresponding GAAP measures, provide investors with useful supplemental information about the financial performance of our business. We believe Non-GAAP financial measures are useful to investors as a measure of the ongoing performance of our business. Our management regularly uses our supplemental Non-GAAP financial measures internally to understand, manage and evaluate our business and to make financial, strategic and operating decisions. These Non-GAAP measures are among the primary factors management uses in planning for and forecasting future periods. Our Non-GAAP financial measures are not meant to be considered in isolation or as a substitute for comparable GAAP measures and should be read only in conjunction with our consolidated financial statements prepared in accordance with GAAP. These Non-GAAP financial measures may differ materially from the Non-GAAP financial measures used by other companies. Reconciliation between results on a GAAP and Non-GAAP basis is provided in a table immediately following the Consolidated Statements of Income. The Company provides guidance only on a Non-GAAP basis. A reconciliation of guidance from a GAAP to Non-GAAP basis is not available due to the unpredictability and uncertainty associated with future events that would be reported in GAAP results and would require adjustments between GAAP and Non-GAAP financial measures, including the impact of future possible business acquisitions. Accordingly, a reconciliation of the guidance based on Non-GAAP financial measures to corresponding GAAP financial measures for future periods is not available without unreasonable effort.







CUSTOMER ENGAGEMENT

FINANCIAL CRIME & COMPLIANCE

PUBLIC SAFETY

This is NCE



CREATING

Extraordinary Customer Experience

OUTSMARTING

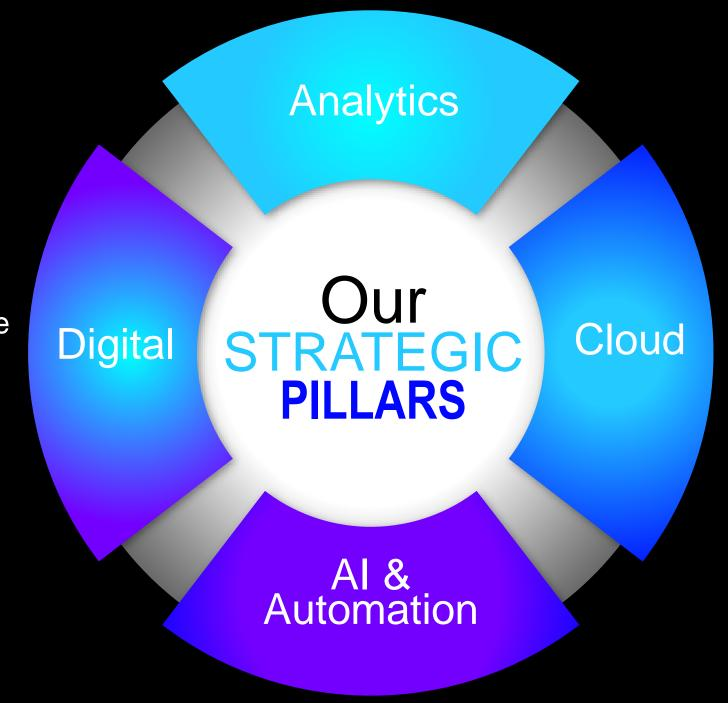
Financial Crime with Intelligent Solutions



DRIVING

Digital Policing Transformation





Transforming
EXPERIENCES to be
EXTRAORDINARY
and TRUSTED



Cloud-native
Open Platform

Powered by Analytics and Al

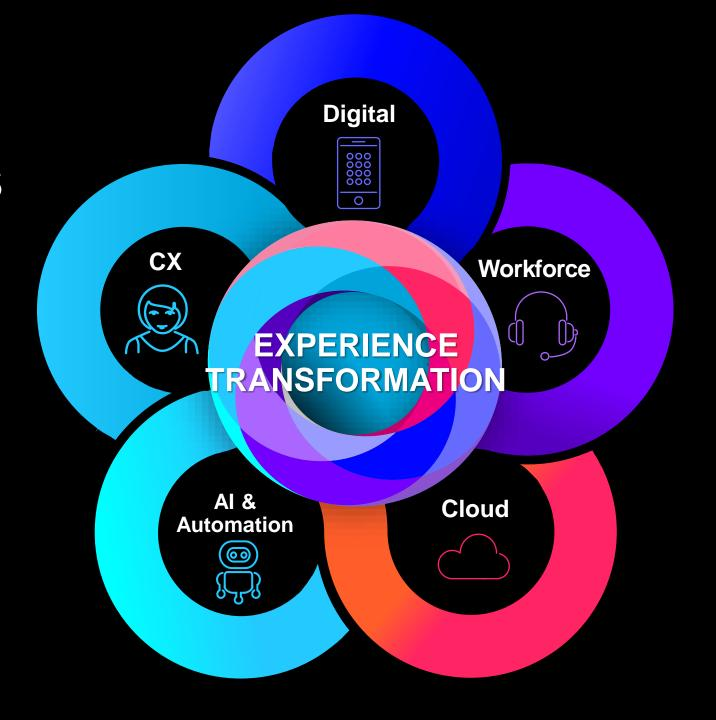
Covering All Markets and Segments

Large Ecosystem Scalability and Elasticity Serving Organizations of all sizes

CUSTOMER ENGAGEMENT

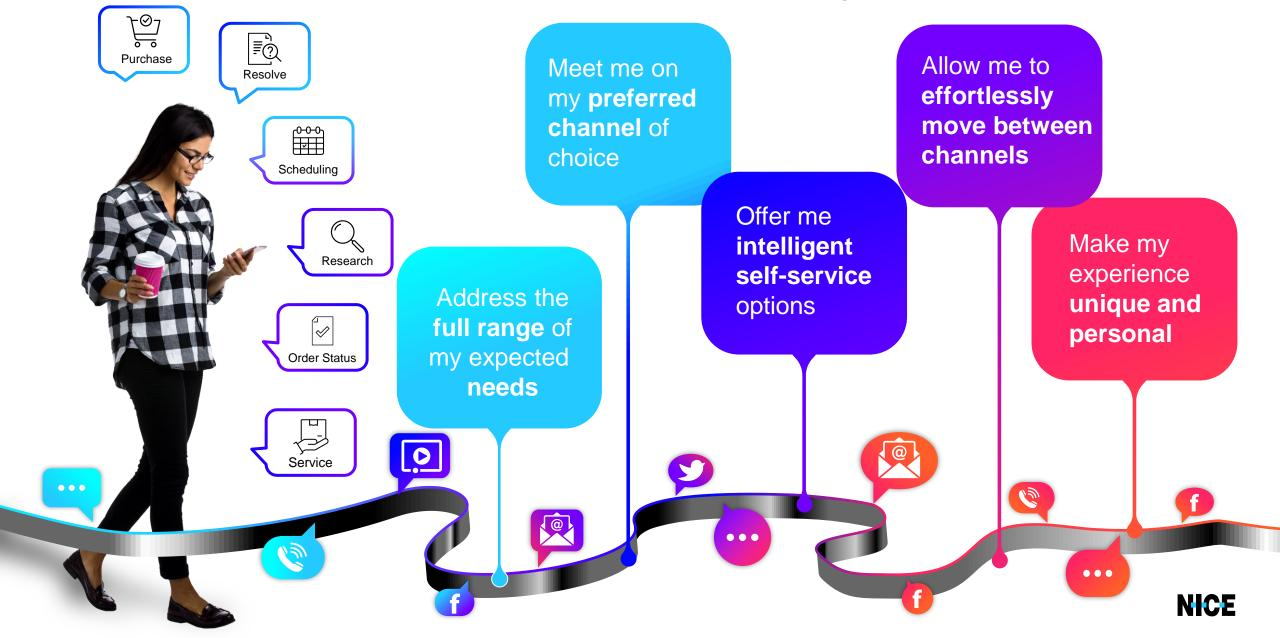


CUSTOMER EXPERIENCE MARKET FORCES





Customer expectations have rapidly changed




Consumers have shifted their focus, creating service gaps and silos



CONSUMERS

ORGANIZATIONS





Customer eXperience interactions

• • •

@











With CXone you can now take the next leap in customer experience to intelligently meet your customers wherever their journey begins, enable resolution through data driven self-service, and prepare agents to successfully resolve any needs event.



Complete CXi platform for every journey

NICE - CXOO

Digital Entry Points

- Expert
- ContactEngine
- Guide
- Mobile/SDK

Journey Orchestration

- Omnichannel Routing
- Enlighten Al Routing
- 30+ Channels
- Virtual Agent Hub
- Personal Connection
- Customer Authentication

Smart Self-Service

- SmartAssist (Bot Builder, Amelia, BYOB)
- IVR
- Expert
- Enlighten XO (Experience Optimization)
- Self-Service Analytics

Prepared Agents

- MAX Agent
- CRM-native Agents
- Expert
- Real-Time Guidance
- Agent Assist Hub
- NEVA / RPA

Complete Performance

- Workforce Mgmt.
- Quality Mgmt.
- · Performance Mgmt.
- Interaction Analytics
- Feedback Mgmt.
- Interaction/Screen Recording



Open Cloud Platform



Reliable. Secure. Carrier grade.

The only CXi cloud platform to globally power your customer experience



Unmatched **SLAs**

99.99% uptime, multi-network connectivity
Voice quality SLA MOS 4.0+

Unmatched **Security & Compliance**























Unmatched
Openness &
Extensibility

Programable CPaaS with hundreds of APIs
Over 130 pre-integrated partner apps
Try and buy e-commerce marketplace



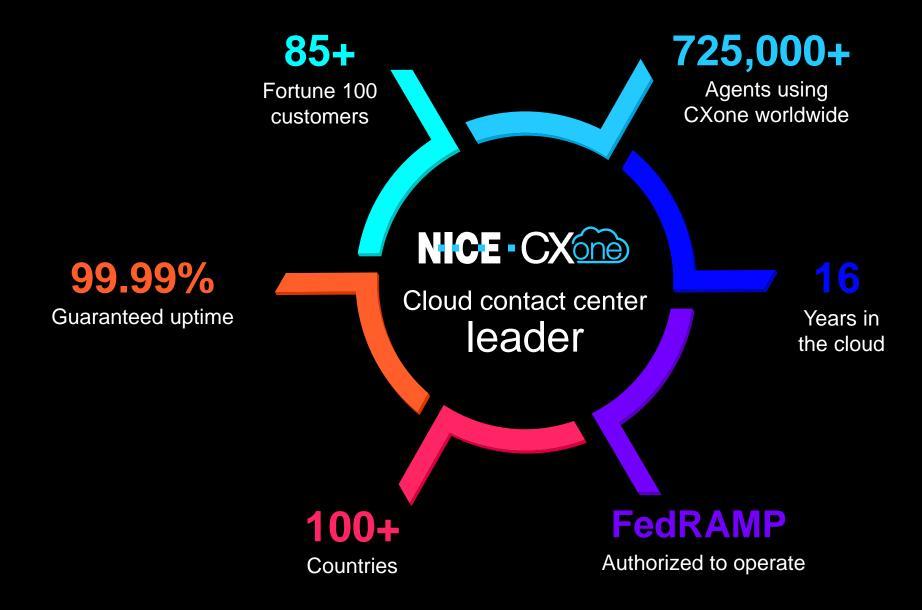
CXone Platform& Voice POP


Voice POP

FedRAMP CXone Platform & Voice POP 19 global inbound carriers

14 global outbound carriers

17 active POPs







NICE the Only Vendor Named a Leader by Gartner for Both Workforce Engagement Management and Contact Center as a Service

Gartner

Magic Quadrant for Contact Center as a Service, 2021*

Magic Quadrant

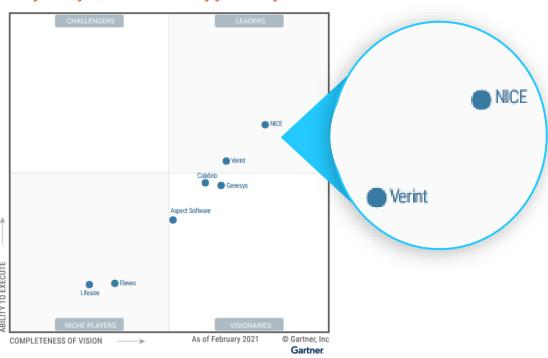


Gartner

Gartner

Magic Quadrant for Workforce Engagement Management, 2021*

Figure 1: Magic Quadrant for Workforce Engagement Management





COMPLETENESS OF VISION

CUSTOMER ENGAGEMENT: Selected Customers

10/10 TOP U.S. Health Insurance

5/5 TOP U.S. Telco

9/10 TOP GLOBAL Financial Services

6/10 TOP Fortune 10



















































CREATING EXTRAORDINARY EXPERIENCE The NICE Advantage

Completeness

End-to-end comprehensive digital-first CX solutions for organizations of all sizes

Market Leadership

Industry recognized leader with a proven track record of innovation & financial stability, chosen by more than 85 of the Fortune 500

Cloud Platform Foundation

World's leading cloud-native open CCaaS platform, offering a unified & scalable suite of CX applications

Domain **Expertise**

Empowering unique customer and employee experiences for over 35 years

Advanced Analytics & Al

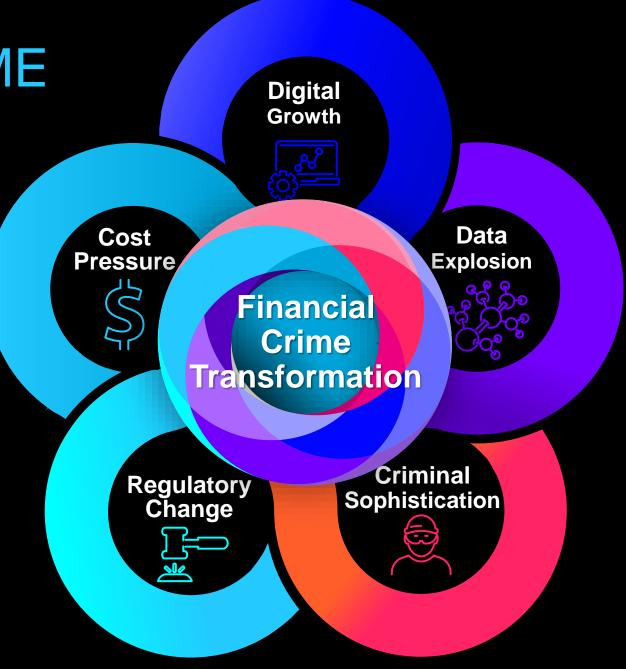
Analytics-driven CX solutions fueled with Artificial Intelligence and Machine Learning



FINANCIAL CRIME & COMPLIANCE



FINANCIAL CRIME MARKET FORCES





FINANCIAL CRIME & COMPLIANCE: Selected Customers

10/10 TOP U.S. Banks

4/5 TOP APAC Banks

10/10 TOP EU Banks

10/10 TOP Global Investment Banks























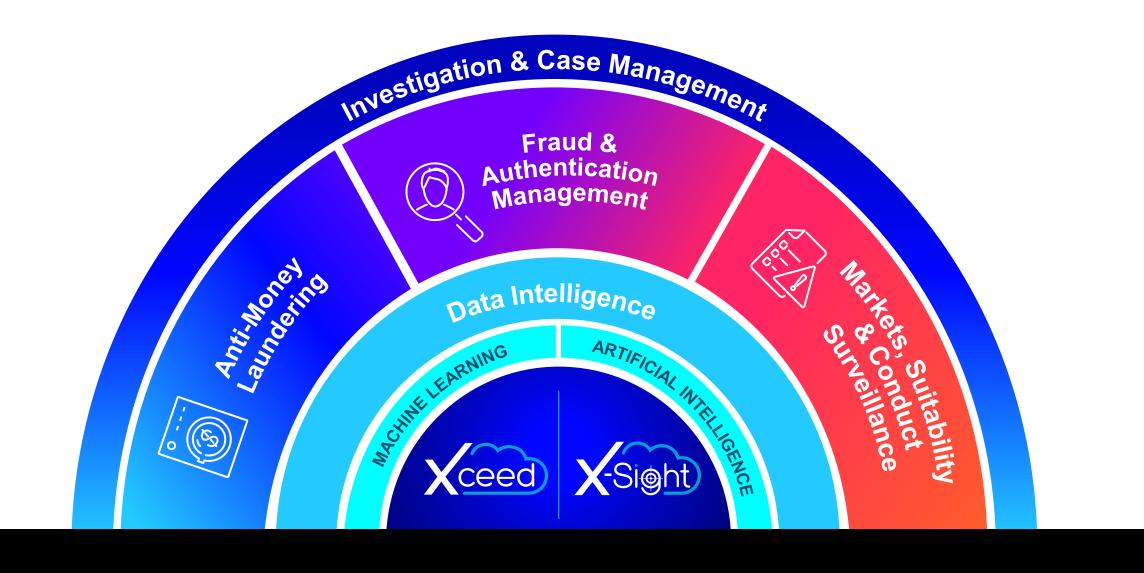












FINANCIAL CRIME TRANSFORMATION FRAMEWORK

Fraud

Empowers fraud teams with boundless data, agile analytics and transformed operations to prevent fraud in the digital era, while increasing operational efficiencies and frictionless customer experiences

Data Intelligence

Empowers a new level of customer centricity with **streamlined investigations** and **trusted**, **actionable intelligence** – resulting in **improved risk scoring** and **faster decisioning**

CO Ceed XSight

NICE Actimize Financial Crime Transformation

AML

Transforms AML programs by bringing together AI, machine learning, and robotic process automation (RPA) to combat money-laundering and terrorist financing

OUR PORTFOLIO

Investigations & Case Management

Transforms investigations and compliance operations with advanced analytics and automation – reducing investigation time by up to 70%

Markets and Conduct Surveillance

Drives compliance with a true holistic surveillance solution that uncovers risky behavior, all powered by advanced analytics and advanced visualization tools



Flexible



High-End Market

- Industrialized and extensible platform
- Self-service tools
- Open for customer and partner development

PLATFORMS WITH A PURSPOSE

Fully Packaged



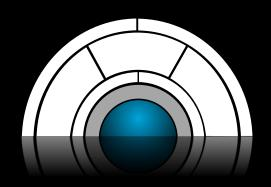
Mid-Market

- Out-of-the-box
- Quick time to value
- Cost effective



Financial Crime Risk Management Platform-as-a-Service







Offers choice in analytics, powered by the security of the cloud, to supercharge Actimize solutions



Enables smarter, faster decisions throughout the customer lifecycle with the power of data and analytics




Powers the **first** financial crime and compliance ecosystem



Integrated Fraud & AML on the Cloud







Brings together best-in-class data intelligence, analytics, and insights on a single native cloud platform



Offers simplified cloud deployments while optimizing resource efficiency



Delivers **real-time contextual insights** for end-end financial crime risk management



Enables higher detection accuracy and lower false positives, **fueled by Al**



NICE Actimize Recognized as a Market Leader

FORRESTER®

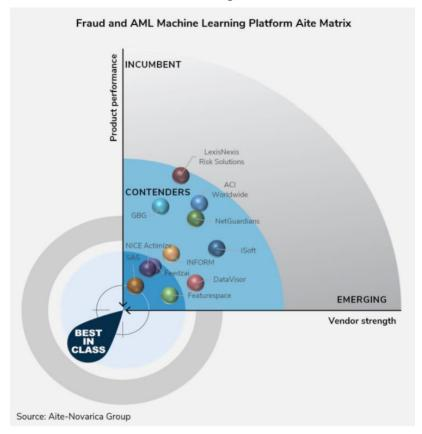
The Forrester Wave™: Enterprise Fraud Management, Q3 2021



The Forrester Wave™ is copyrighted by Forrester Research, Inc. Forrester and Forrester Wave™ are trademarks of Forrester Research, Inc. The Forrester Wave™ is a graphical representation of Forrester's call on a market and is plotted using a detailed spreadsheet with exposed scores, weightings, and comments. Forrester does not endorse any vendor, product, or service depicted in the Forrester Wave™. Information is based on best available resources. Opinions reflect judgment at the time and are subject to change.



Aite Matrix: Fraud and AML Machine Learning Platform Aite Matrix, 2021





FINANCIAL CRIME & COMPLIANCE The NICE Actimize Advantage

End-to-End Protection

Most advanced and complete financial crime risk management coverage for organizations of all sizes

Advanced Analytics & Al

Sophisticated analytics drive fast and accurate decisioning, fueled by superior AI and machine learning

Cloud Platform

Best in class capabilities in the cloud, built for scalability

Ecosystem

Industry's first and only ecosystem of financial crime solution providers:
X-Sight Marketplace

Leadership

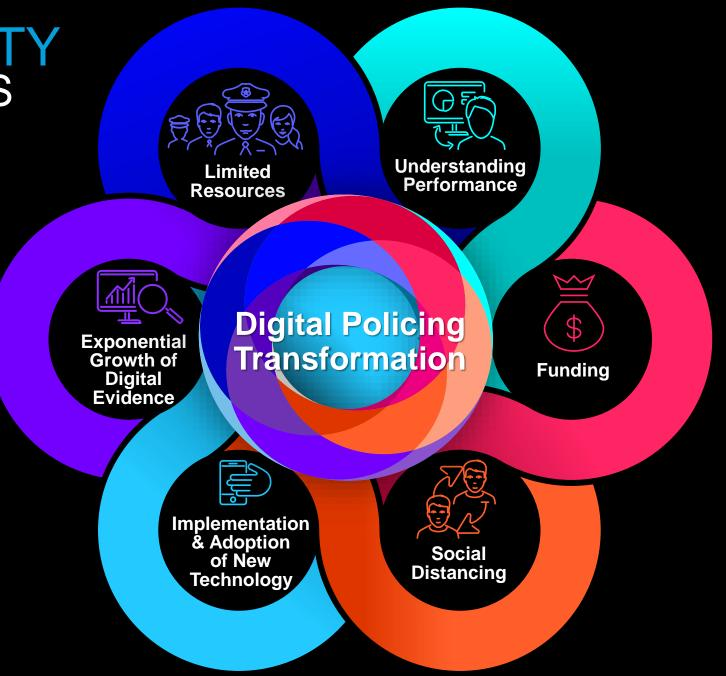
Recognized globally as THE industry leader – 20+ years of protecting with innovation & domain expertise



PUBLIC SAFETY



PUBLIC SAFETY MARKET FORCES







NICE DIGITAL POLICING TRANSFORMATION

Emergency Response Optimization

NICE Inform

- Next Generation 9-1-1 Ready
- Multimedia Incident Reconstruction and Sharing
- CAD-Driven Automated Reconstruction, Quality Assurance and Reporting
- Real-time Incident Intelligence Dashboards



Digital Investigation & Evidence Management

NICE Investigate

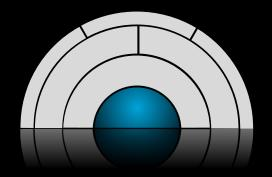
- Breaks down information siloes
- Automates the collection and analysis of digital evidence
- Mobile access to emergency calls and digital evidence enhances situational awareness
- Built-in investigation tools
- Secure sharing with DAs and criminal justice partners

NICE Digital Policing Transformation

OUR PORTFOLIO

Digital Evidence Management Platform-as-a-Service







unified experience

Single solution breaks down data siloes

– connect to, store and manage all
incident information and evidence



rapid insights

Get clearer insights, search across everything and streamline workflow with scalable, cloudbased analytics and automation



simple sharing

Grant access or share content securely with external parties



secure cloud

Secure, cloud-native platform with chain of custody audit trail

NICE Recognized as a Leader in Public Safety





NICE was recognized by American Security Today in 2020, 2019 and 2018:

- NICE Inform Elite awarded Best 911 Recording & Analytics Solution
- NICE Investigate awarded Best Investigation/ Surveillance/Detection Product



- NICE Inform Public Safety
 Answering Point (PSAP) Solutions
 Product Leadership Award
- NICE Investigate Investigation and Evidence Management Solutions Technology Leadership Award





PUBLIC SAFETY: Selected Customers

85% TOP U.S. & Canadian Cities

94% U.K Police Forces

100% Australian States























































PUBLIC SAFETY – The NICE Advantage

Innovation

From IP radio recording to cloud-based digital evidence management, we have led the way

Breadth & Depth

Widest and deepest technology integrations and analytical capabilities across public safety and policing

Scalability

We deliver digital transformation and analytics to over 3,000 agencies, from the smallest to the largest public safety agencies

Domain **Expertise**

For over 30 years, we have focused purely on mission-critical Public Safety – all day, every day

Market Leadership

#1 incident intelligence provider worldwide and 1st digital evidence transformation platform

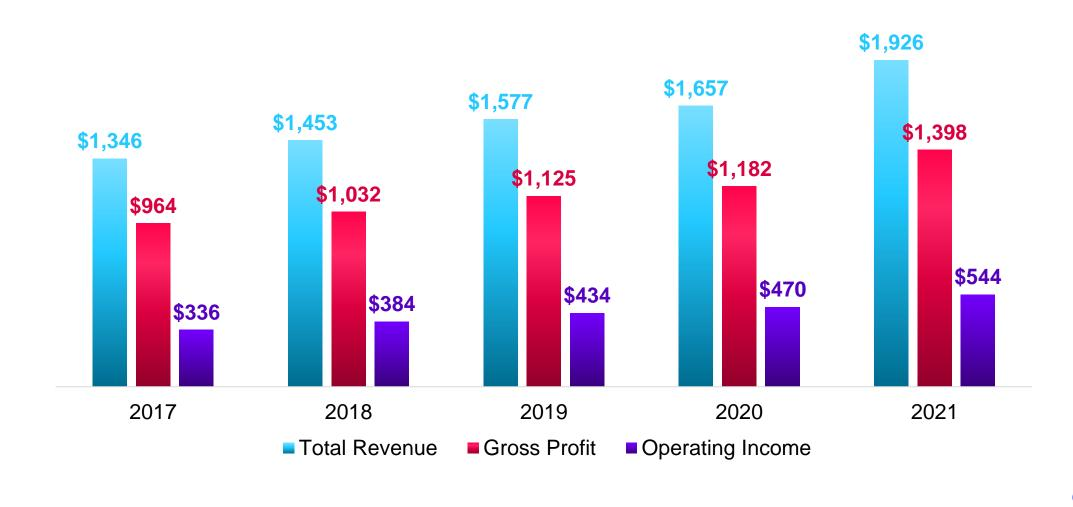


FINANCIAL OVERVIEW



Increasing Revenue and Profit Trends*

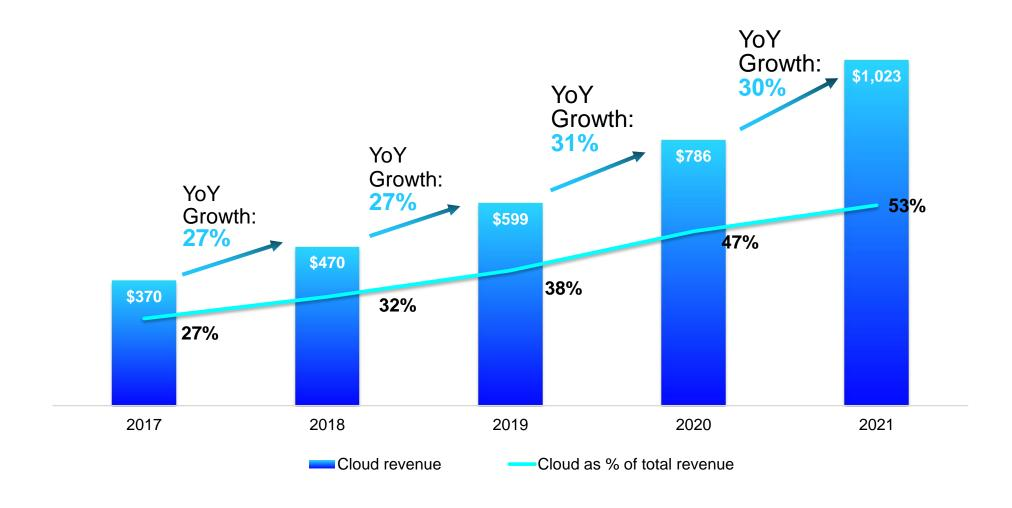
(\$ in millions)





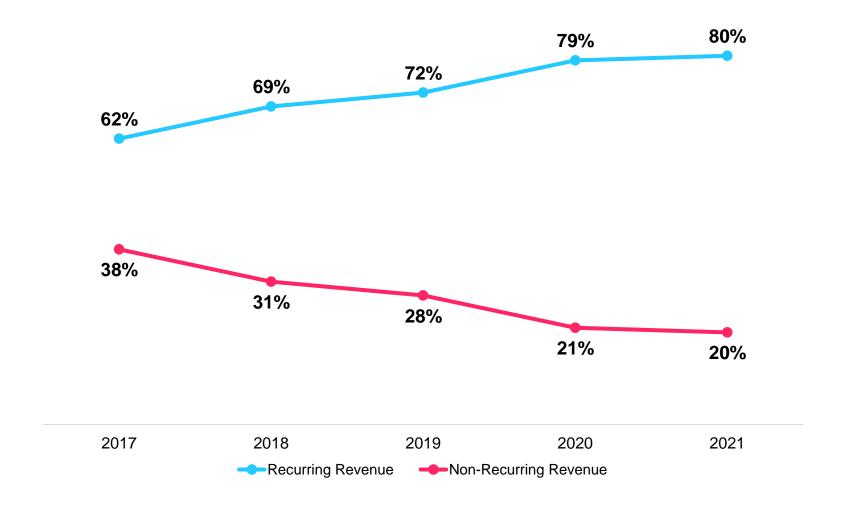
Cloud Revenue Driving Accelerated Total Revenue Growth*

(\$ in millions)






Recurring Revenue as a % of Total Revenue

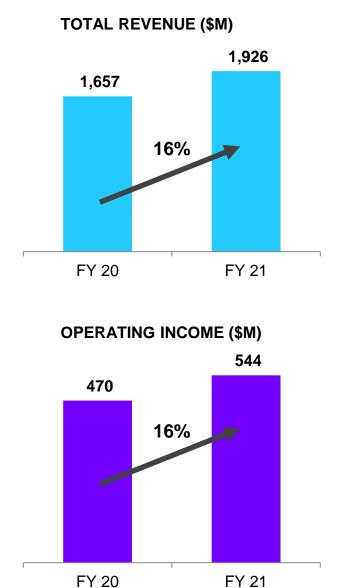


Recurring
Revenue
Expansion
Provides Great
Visibility and
Predictability

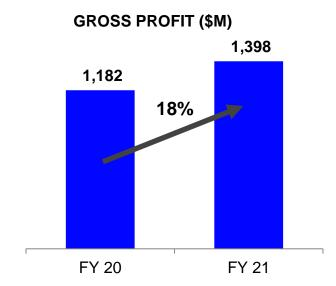


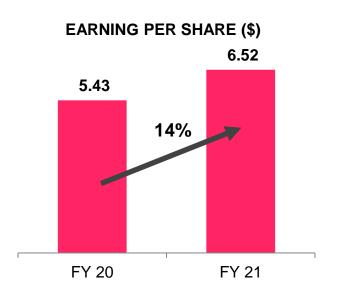


Record Results Full Year 2021*



* All numbers are Non-GAAP

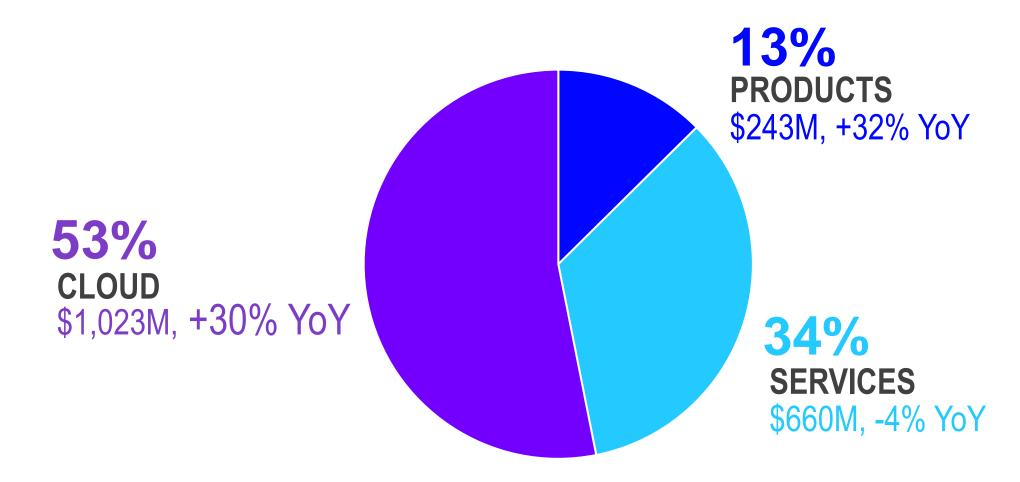






FY 2021

Revenue Breakdown by Business Model (Non-GAAP)





FY 2021


Revenue Breakdown by Business Unit (Non-GAAP)

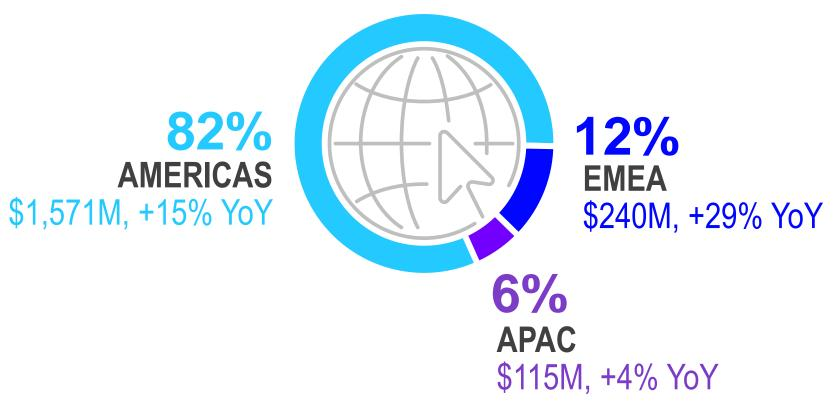




FY 2021

Revenue Breakdown by Region (Non-GAAP)





Thank You

