

CONTACTS

The full list of NICE marks are the trademarks or registered trademarks of Nice Ltd. For the full list of NICE trademarks, visit <u>http://www.nice.com/nice-trademarks</u> All other marks used are the property of their respective proprietors.

Global International HQ, Israel T +972 9 775 3777, F +972 9 743 4282

Americas, North America T +1 551-256-5000, F +1 551-259-5252 EMEA, Europe & Middle East T +44 0 1489 771 200, F +44 0 1489 771 665

Asia Pacific, Singapore Office T + 65 6222 5123, F +65 6222 5459

CXONE PERFORMANCE MANAGEMENT FOR THE BACK OFFICE ENABLES DEEPER INSIGHTS

Greater visibility into how employees are spending their timeno matter where they are-empowers and inspires employees, teams and managers to achieve their potential.

About NICE

With NICE (Nasdaq: NICE), it's never been easier for organizations of all sizes around the globe to create extraordinary customer experiences while meeting key business metrics. Featuring the world's #1 cloud native customer experience platform, CXone, NICE is a worldwide leader in AI-powered self-service and agent-assisted CX software for the contact center-and beyond. Over 25,000 organizations in more than 150 countries, including over 85 of the Fortune 100 companies, partner with NICE to transform-and elevate-every customer interaction.



WHITE PAPER





Organizations seeking to efficiently deliver exceptional customer experience recognize the need for full visibility into their processes, performance, and operations.

Managers need comprehensive visibility to compare teams and individuals, so they can focus their attention on helping the employees who need it most and provide them highly targeted guidance. For employees, enhanced visibility empowers them with a clear understanding of their successes and challenges. Operations teams leverage visibility to promote team progress, based on accurate monitoring of application use, technical difficulties, and work parameters.

Customers don't distinguish between the front office and the back office; rather, they see them-correctly-as a single entity supporting their entire journey. But in terms of their daily activities, back- and front-office employees do very different things. Front-office agents log into their ACD and spend the bulk of their day taking or making phone calls, while backoffice employees spend the majority of their time on desktop applications. These distinctions lead to different kinds of challenges in measuring and motivating performance.

The era of hybrid work is especially driving the need for responsive, intelligent solutions for managing the back office. But no matter where employees are located, the same two fundamental questions will always need to be addressed:

IN THE BACK OFFICE

• How can you tell who is working and who isn't (or who is doing the right thing and who is doing the thing right)? • How can employee performance and engagement be driven and improved to help them hit their KPIs?



CXone Performance Management Provides the Insight

CXone performance management solutions provide the insight employees, supervisors, and managers need to measure performance and drive productivity for the success of their organization.

Desktop Discovery

For accurate and in-depth insights into back-office productivity, including improvement opportunities, a proven solution is Desktop Discovery. The automated remote monitoring solution captures employee desktop activity and categorizes it as productive, non-productive, idle, non-work related, or PC-locked. The application also uses data from the desktop to measure the time each employee takes to complete designated tasks or processes. With this information, organizations can measure an employee's compliance and productivity, with optimal operational visibility into employee activity.

CXone Performance Management

CXone Performance Management uses powerful analytics to draw insights from individual metrics, such as desktop activity, creating comprehensive and focused KPI goals for each employee. It is a comprehensive workforce management solution focused on individual employees, enabling adaptive, personalized engagement and performance improvement strategies.

The solution takes each employee's preferences and historical results into account, tailoring self-directed tasks and interactive games designed to help them to achieve their goals. Dedicated coaching sessions shaped by CXone PM, with their effectiveness measured over time, are also critical to driving employee performance.

Productivity metrics are further operationalized through dashboards with varying accessibility permissions, presenting the balance of key performance indicators (KPIs) and internal relative rankings. Insights and alerts can point to areas that need attention, with recommended action plans and suggested activities for improving production time, average handle time by work type, rework percentages, and the like. In addition to measuring true productivity, such analytics can also help identify previously hidden opportunities to expand an individual's skillset, such as when excessive time is spent in what is considered a productive category or application without the expected corresponding performance outcomes.

In-Depth Visibility Made Easy with Dynamic Dashboards

CXone Desktop Discovery delivers the visibility your teams need. Out-of-the-box dashboards give supervisors and managers greater visibility into employee activities, enabling them to quickly and easily see who is working productively and who isn't.

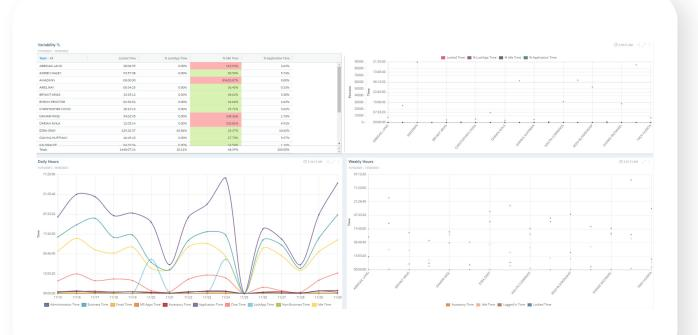
The solution introduces several different dashboards, such as: Variability, Team Analysis, Employee Analysis, and Application Drill-down.



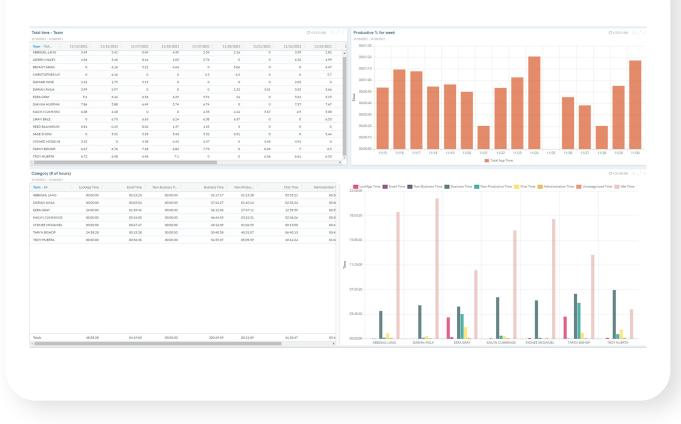
It provides both the percent of time spent in the category and the average number of hours spent in the category in a given week. This enables you to increase visibility into usage, identify outliers within categories, and isolate daily time distribution per category.

The dynamic Variability Dashboard gives supervisors the ability to view, at a glance, the variability between team members within productivity buckets or categories (e.g., productive, idle, lock and non-productive time).

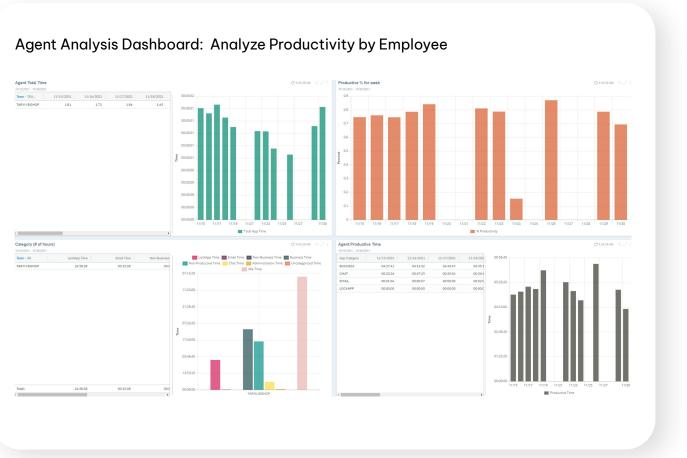




Team Analysis Dashboard: Identify the Employees to Focus On



The Team Analysis Dashboard enables supervisors to quickly see how productive their teams are and dive deeper into the applications they're spending the most time in. A table view shows the collective time for each employee on a given day during the selected week.



The Agent Analysis Dashboard is similar to the Team Analysis Dashboard, but provides the ability to drill down by week and by employee. Supervisors can look at specific employees; an employee has access to this dashboard, but can only view his or her own information. This helps the employee self-manage performance.

A color-coded productivity chart provides a visual reference for average productivity by employee, informing supervisors of the team members they need to focus on. The dashboard also provides an additional level of detail related to the category of applications each employee was using.



This dashboard shows the total time per day for the selected employee, including a breakdown of applications within each productivity category. It provides a chart of the daily productivity percentage for the week, again in comparison to the team's average productivity and to goal productivity. It also includes a chart illustrating the selected employee's time per category for each day of the selected week, providing a quick view of outliers.

The Application Drill-down Dashboard displays the time spent by each employee using different apps, app categories, and app pages. To use this dashboard, the supervisor selects a category (for example, non-business apps), an employee, a specific app, and the week to focus on. Supervisors can see a breakdown of specific pages accessed for that app, providing insight as to the productivity value of the site. For example, when an app categorized as non-business, such as YouTube, is used primarily to access business-related content, that likely indicates it is being used as part of training.

Application Drill-down Dashboard: See Which Apps are Used the Most

tegory App Breakdown - Monitoring Ev 10921 - 11/11/2021			C 42401AM 2 1	Reporting Set - Monitoring Events				C 4 24 03 AM
iroup	sum(DURATION_SECONDS) count(API	NAME_DISP V	Pivot Mode	Group	sum(DURATION_SECO +	count(APP_NAME_DISP V		Pivot Mode
PRODUCTIVE (9585)	105329 9585		_ Search.	GIANNA HUFFMAN (673)	21717	673		🚔 🖃 Search
> DESKTOP.PINGONE.COM (150)	312 150			TARYN BISHOP (1031)	14130	1031		LAST_UPDATE_TIME
> CHROME(702)	1045 702			PRODUCTIVE(720)	8351	720		II SESSION_LOGIN_TIN
> TEAM5(2102)	47764 2102		USER_START_TIME	> TEAMS(147)	3871	147		USER START TIME
> OE(4997)	35602 4997		USER_STOP_TIME	> OE(365)	3301	365		USER_STOP_TIME
> IGNITION (607)	3900 607		🗌 🌐 Team	> OUTLOOK OFFICE COM (25)	413	25		Agent
> TEAMS.MICROSOFT.COM (113)	1226 113		🗌 💠 Site	> IGNITION (36)	250	36		E II Team
> DWM(124)	407 124		i Skill	> CHROME(115)	158	115		Site
> OUTLOOK OFFICE COM (379)	1755 379		III APP_DISPLAY_INDX	> NHTSA.GOV(3)	150	3		Company
> NHTSA.GOV (16)	246 16		a appiname	> C(2)	94	2		APP_DISPLAY_INDX
CARMAX LIGHTNING FORCE CO., (25)			APP_WND_CAPTION	> DESKTOP.PINGONE.COM(15)	63	15		I I APP,NAME
> CMS(179)	621 179		APP_WND_CAPTION_C	> DWM(11)	47	11		APP_WND_CAPTION
> TRANSLATE GOOGLE COM(23)	44 23		BROWSER_URL	CARMAX LIGHTNING FORCE (1)	1	1		APP_WND_CAPTION
> PATH (70)	373 70		BROWSER_URL_DISPL	 NON-PRODUCTIVE(311) 	5779	311		BROWSER_URL
> FORMS.OFFICE.COM (65)	3230 65		Row Groups		5318	227		Row Groups
> FORMS.OFFICE.COM (65)	3230 65 7740 21		II CATEGORY_ROLLUP ()	> YOUTUBE.COM(227)	5318	8		II Agent
			II APP_NAME_DISPL.	> STICKY NOTES (8)				CATEGORY_ROLLUP
> AUTOCHECK.COM(3)	146 3			> GOOGLE.COM(10)	102	10		H APP, NAME, DISPL.
> HOMEDELIVERY.CARMAX.COM(1)	9 1			> AMAZON.COM(5)	99	5		
> C(5)	124 5		(E) Values	> SNIPPINGTOOL(15)	57	15		(I) Values
	3 1		ii first)LAST_UPD. 🛞 🏛	> EXPLORER (32)	45	32		ii first(LAST_UPD (8
> REPORTS.CARMAX.ORG (1)	4 1		II first/SESSION_L.	> AUTHENTICATOR PINGON (13)	43	13		II first/SESSION_L. (8
> FINANCE-SHOPPING-PROD.CAR (1)	29 1		II first/USER_STAR	> SHELLEXPERIENCEHOST(1)	6	1		II first/USER_STAR ()
NON-PRODUCTIVE(1399)	13097 1399		- II firstUSER.STO.	 BRYANT ARIAS (536) 	13893	536		· II first/USER.STO. @
 vouture coulorti 	****		• • • • • •	5 05000/CTRUE (054)		A64		· · · · · · · · · · · · · · · · · · ·
pplication Drill Down - Monitoring Event //1/2021 - 11/11/2021	sum(DURATION_SECO	↓ count(APP_NA_ ▽	C 423.59 AM 2 1	Reporting Set - Monitoring Events	Team	APP. NAME	CATEGORY.ROLLUP 7	C 42404AM
CHAT(2102)	47764	2102	Search.	Y TEAMS (2102)				Search.
BUSINESS (6626)	42385	6626	2	. (0440(2202)	TEAM2	TEAMS	PRODUCTIVE	
> OE(4997)	35602	4997			TEAM1	TEAMS	PRODUCTIVE	UAST_UPDATE_TIME
> IGNITION(607)	37602	607	U SESSION_LOGIN_TIME		TEAM2	TEAMS	PRODUCTIVE	SESSION_LOGIN_TH
 GNITION(807) CHROME(702) 	1045	702			TEAM2	TEAMS	PRODUCTIVE	USER_STOP_TIME
			Agent					Agent
> NEW TAB - GOOGLE CHROME (193)	740	99	🔲 🎟 Team		TEAM2	TEAMS	PRODUCTIVE	🖂 💠 Team
> UNTITLED - GOOGLE CHROME (99)	63		🔲 💠 Site		TEAM2		PRODUCTIVE	🗌 💠 Site
> OPEN (3)	41	3	i i skil		TEAM1	TEAMS	PRODUCTIVE	Skill
> LEAVE SITE? (7)	13	7	Company		TEAM1	TEAMS	PRODUCTIVE	Company
> SETTINGS - GOOGLE CHROME(5)	12	5	III APP_DISPLAY_INDX III APP_NAME		TEAM2	TEAMS	PRODUCTIVE	II APP_DISPLAY_INDX II APP_NAME
> PAGE UNRESPONSIVE(2)	10	2	Row Groups		TEAM1	TEAMS	PRODUCTIVE	Row Groups
	E CHROME(11) 9	11			TEAM2	TEAMS	PRODUCTIVE	

DELIVER THE PERFORMANCE YOUR CUSTOMERS EXPECT

CXone Desktop Discovery unlocks a new level of ease in providing the information needed to understand how employees are spending their time—and to drive productivity. The results are greater efficiency, rapid value realization, and an exceptional customer experience.

The transparency and visibility CXone Desktop Discovery brings to any organization opens the door for managers to have meaningful, effective and focused interactions, helping their employees to be more productive, proficient and engaged in their day-to-day tasks. And, with the solution's scalability and easy extensions, it has the flexibility to grow and meet dynamic business requirements.